

1. Log in to the app and tap **Edit**.

Edit	Conta	acts	•	
	Q Sea	arch		
If you are AT&T Sec	You have no part of a co sure Messag itact your sy for he	mpany th ging to co ystem adi	at is Ilabo	rate s
Favorites	(J) Recents	Contacts	W or	kflows

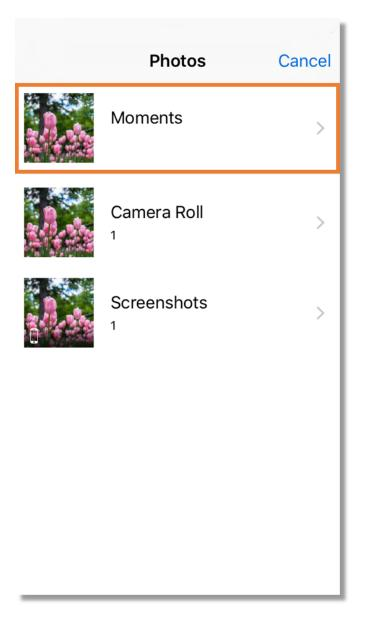
2. Tap Photo.

Back	Settings		
Personal Informa	ition		
Name	User 1		
Status	🔵 Available >		
Mobile	1222333444		
Photo			
Passcode			
Change Passcode			
Remove Passcode			
General			
Version	3.2.15		
About			

3. Tap Take from Album.

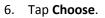
Back Settings			
Personal Information			
Name	User 1		
Status	🔵 Available >		
Mobile	1222333444		
Photo			
Passcode			
Change Passcode			
Take from Album			
Take a Photo			
Cancel			

4. Tap on the appropriate album.

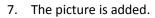


5. Tap on the appropriate picture.

Photos	Moments	Cancel
March 1		
Today		
Camera Roll 5		







Back	Settings			
Personal Information				
Name	User 1			
Status	🔵 Available >			
Mobile	1222333444			
Photo				
Passcode				
Change Passcode				
Remove Pass	scode			
General				
Version	3.2.15			
About				