Rate Plan Review Job Aid

January 25, 2021

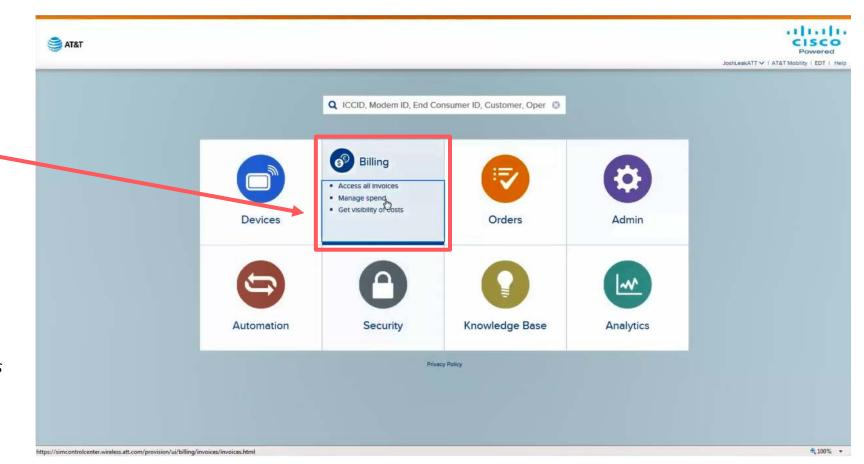
© 2021 AT&T Intellectual Property. AT&T, Globe logo, and DIRECTV are registered trademarks and service marks of AT&T Intellectual Property and/or AT&T affiliated companies. All other marks are the property of their respective owners. 17822 | 012521



Access AT&T Control Center

- 1. Access AT&T Control Center.
- 2. Select the Billing tab.

NOTE: All numbers and costs shown in this job aid are for demonstration purposes only and do not reflect actual pricing, customer invoices, or reports.





Invoice ID

3

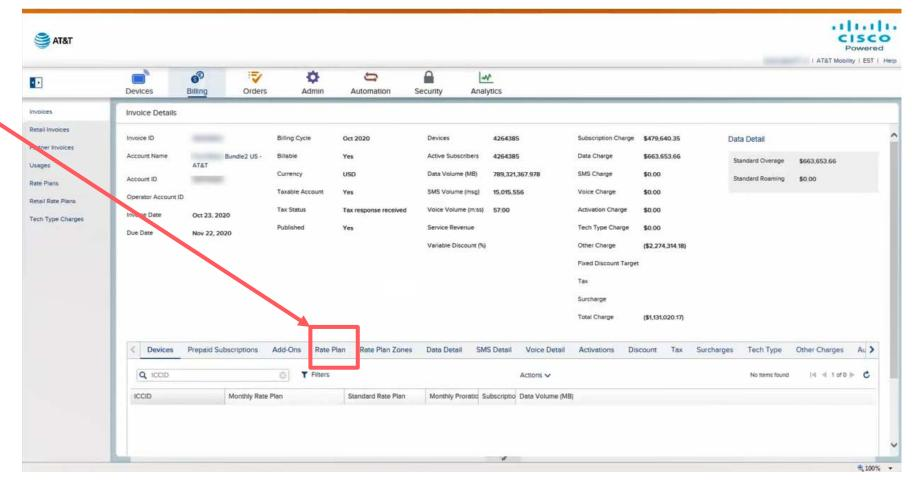
3. Once you have pulled up an account, select the Invoice ID.

ST&T												AT&T Mobility E	
••	Devices	Billing	Orders Admin	Automation	Security	Analytics							
ivoices	Q Billing Cycl		T Filters Clear	-			Act	tions 🗸				1-50/52 4 4 1 of 3	2 🕨
letail Invoices			2		1			-	1.000		1	[
artner Invoices	@ Invoice ID	Billing Cycle	Account Name		Account ID	Operator Accou	Devices	Total Charge	Data Volume (M	SMS Volume (m:	V Published	Taxable Account	
	1	Oct 2020	Bundle2 US - AT&T				4264385	(\$1,131,020.17)	789,321,367.9_	15,015,556	5 Yes	Yes	
lages		Sep 2020	Bundle2 US - AT&T				4057823	(\$1,212,618.03)	747,558,373.8	9,244,994	6 Yes	Yes	
te Divina.	0	Aug 2020	Bundle2 US - AT&T				3845791	(\$1,498,710.78)	724,844,188.6	12,524,274	8 Yes	Yes	
tail Rate Plans	0	Jul 2020	Bundle2 US - AT&T				3661924	(\$1,588,224.60)	663.206,141.812	38,719,885	6 Yes	Yes	
	Ø.,	Jun 2020	Bundle2 US - AT&T				3488546	(\$1,607,025.56)	508,391,838.7	8,007,285	9 Yes	Yes	
ch Type Charges	0.	Feb 2020	Bundle2 US - AT&T		-		2901290	(\$184,005.26)	384,692,949	28.342.773	6 Yes	Yes	
	0	Jan 2020	Bundle2 US - AT&T				2734290	(\$414.633.98)	384.875,467.1	25.093.635	0 Yes	Yes	
	Ø.	Dec 2019	Bundle2 US - AT&T				2574703	(\$125,028.91)	341,870,880.0_	15,008,715	0 Yes	Yes	
	0	Nov 2019	Bundle2 US - AT&T				2432155	(\$884,037.13)	334,867,205	9,987,903	0 Yes	Yes	
	Ø.	Sep 2019	Bundle2 US - AT&T				2150100	(\$1,198,720.69)	330,815,905.6	3.219.702	3 Yes	Yes	
	0	Aug 2019	Bundle2 US - AT&T				2002870	(\$1,149,739.54)	351,854,896.9	3,123,566	t. Yes	Yes	
	0	Jul 2019	Bundle2 US - AT&T		100000000		1870705	(\$767,823.77)	310,845,942.1_	2,638,521	2 Yes	Yes	
	0	Jun 2019	Bundle2 US - AT&T		1001000		1775680	(\$1,347,084.89)	266,108,103,51	2.330.047	0 Yes	Yes	
	1.	May 2019	Bundle2 US - AT&T			1	1610065	(\$1,221,308.64)	205,524,919.7_	2,423,889	9 Yes	Yes	
	0	Apr 2019	Bundle2 US - AT&T				1457707	(\$1,122,261.07)	199,177,807.93	3,723,929	3 Yes	Yes	
	0	Feb 2019	Bundle2 US - AT&T		-		1185265	(\$950,755.35)	140,940,815.3	7,703,477	4 Yes	Yes	
		Jan 2019	Bundle2 US - AT&T				1066687	(\$920,261.44)	139,173,882.541	5,119,360	0 Yes	Yes	
	0	Dec 2018	Bundle2 US - AT&T		- management		953925	(\$725,258.89)	116,376,302.187	4,338,036	t Yes	Yes	
	0	Nov 2018	Bundle2 US - AT&T				862933	(\$811,451.64)	110,668,664.4	2,615,906	5 Yes	Yes	
	0.	Oct 2018	Bundle2 US - AT&T		100000		764953	(\$697,519.61)	102,768,899.121	1,175,718	t. Yes	Yes	
	0	Sep 2018	Bundle2 US - AT&T		100000		685493	(\$577,396.57)	91,838,914,322	912,562	6 Yes	Yes	
	0	Aug 2018	Bundle2 US - AT&T		-		614057	(\$593,210.73)	99,469,951.831	792,129	1. Yes	Yes	
	0	Jul 2018	Bundle2 US - AT&T		10000		544627	(\$562,686.77)	76,523,856.295	690,951	1. Yes	Yes	
	<		100 N 10 N 10 N 10 10 10 10 10 10 10 10 10 10 10 10 10					A CONTRACTOR AND A	and the second	1.05.010.001			>



Rate Plan Header

4. Select the Rate Plan header in the bottom section of the screen.





Rate Plans

This screen lists the rate plans active for the bill cycle.

5. Select the specific Rate Plan

This will open a new window to give a description of the rate plan.

	Devices	Billing	Orders	Admin	Automation		halytics							
	Invoice Details	5												
es	Account ID	100000		currency	050	Dete Volume (wb)	/89,321,307.5	116 31	na chaige	30.00		Standard Roaming	\$0.00	
lices	Operator Account	t ID		Taxable Account	Yes	SMS Volume (msg	15,015,556	V	oice Charge	\$0.00				
	Invoice Date	Oct 23, 2020		Tax Status	Tax response received	Voice Volume (m:	s) 57:00	A	ctivation Charge	\$0.00				
				Published	Yes	Service Revenue		Т	ech Type Charge	\$0.00				
	Due Date	Nov 22, 2020				Variable Discount	80		ther Charge	(\$2,274,314.18)				
Plans						Tenade Discourt	1.4	0	unci cinarge					
								22						
Charges								FI	xed Discount Targe	t,				
Charges								Ta Su	ax urcharge					
Charges	< Prepak	Id Subscriptions	Add-Ons	Rate Plan	Rate Plan Zones Data	Detail SMS Detai	I Voice Detai	Ti Su To	ax urcharge otal Charge	(\$1,131,020.17) Tax Surchai	ges Tecl	h Type Other	Charges	Audit Trail
Charges	< Prepaid		Add-Ons	Rate Plan		i Detail SMS Detai		Ti Su To	ax urcharge otal Charge	(\$1,131,020.17)	ges Tecl			Audit Trail
Charges			Add-Ons			Detail SMS Detail		Tr Su To I Activations	ax urcharge otal Charge Discount	(\$1,131,020.17)		14		
Charges	Q Rote Plan		Add-Ons	O T Filters		Pres.		Tr Si Tr Activations Actions ~ Data Volume (N	ax urcharge otal Charge Discount	(\$1,131,020.17) Tax Surchar SMS Volume (m		14		
Charges	Q Rate Plan Rate Plan Developer Kit P	an	Add-Ons	O T Filters	n Pøyment Type	Subscriptions	Subscription Ch \$0.00	Tr Si Tr Activations Actions ~ Data Volume (N	ax urcharge btal Charge Discount	(\$1,131,020.17) Tax Surchar SMS Volume (m	Voice Volur	14		
Charges	Q Rate Plan Rate Plan Developer Kit P 32 US NA Bundle2 U	an Plan - Monthly Plan		O T Filters	a Payment Type Monthly	Subscriptions 67	Subscription Ch \$0.00 \$479,640.26	Tr Su Tc Activations Actions ✓ Data Volume (N 0 788,917,296.3. 404,067.052	ax urcharge btal Charge Discount Discount	(\$1,131,020.17) Tax Surchai SMS Volume (m 0 14983260 32268	Voice Volur	14		



Rate Plan Details window

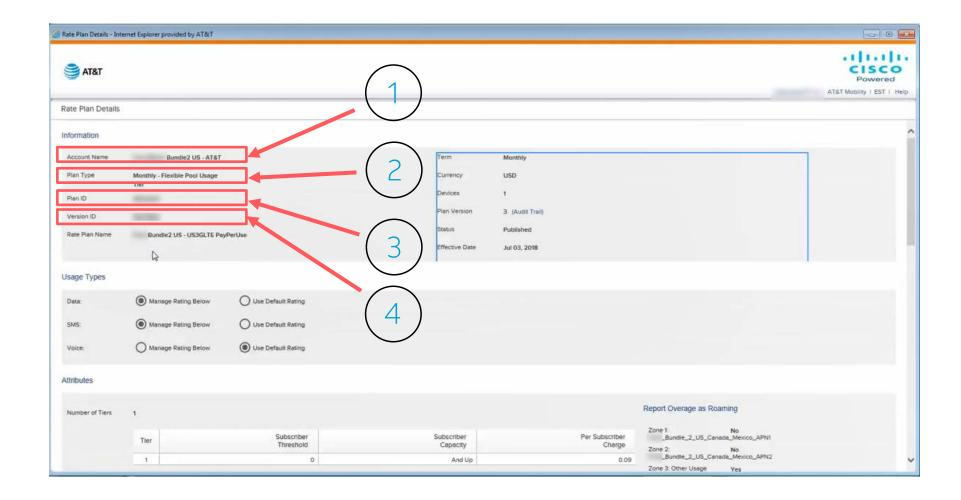
The Rate Plan Details window provides:

- 1. Account Name
- 2. Type of Rate Plan
 - In this example, Monthly Flexible Pool.

3. Plan ID

• Will be helpful if you do reporting through additional JPOs (sometimes plan will be listed as plan ID, instead of Rate Plan name.)

4. Version ID

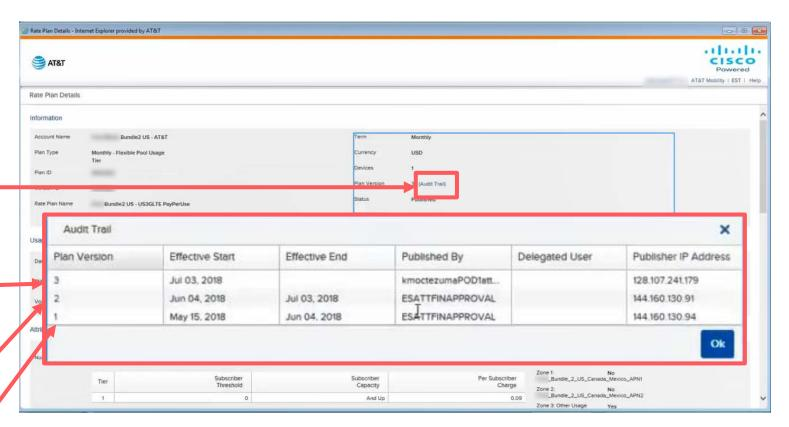




Rate Plan Details Window - Version ID

The Version ID is helpful if change is done to the rate plan during the month:

- This tells you what the plan is rated on and you have the ability to select the audit trail.
 - This tells you when the plans went into effect.
 - You can see the most current version in effect is version 3 - in effect since July 2018.
 - You can see there were two versions prior to Version 3 one that started 6/4/18 and ended 7/3/18. One that started 5/15/18 and ended 6/4/18.
 - This allows you to rate accordingly if there are multiple versions in a bill cycle.





Rate Plan Details Window - Attributes

Rate Plan Details - Internet Explorer provided by AT&T

The Rate Plan Details window also provides:

5.

8

vides:	S AT&T	I ATAT Mobility / EST 1 Help
Attributes • This will show any kind of one time or monthly recurring charge.	Rate Plan Details Data:	exico_APNI exico_APN2
	Data Usage cyclel Number of Tiers 3 Tering Type All Usage Zone 1 Bundle_2_US_Canada_I 3 Tering Type All Usage Zone 2 Bundle_2_US_Canada_I Zone 1 Bundle_2_US_Canada_Mexico_APN1 Included Data (MB) 2 Data Rounding Unit 1 KB Use these rounding settings for the set of the s	pr #l zones

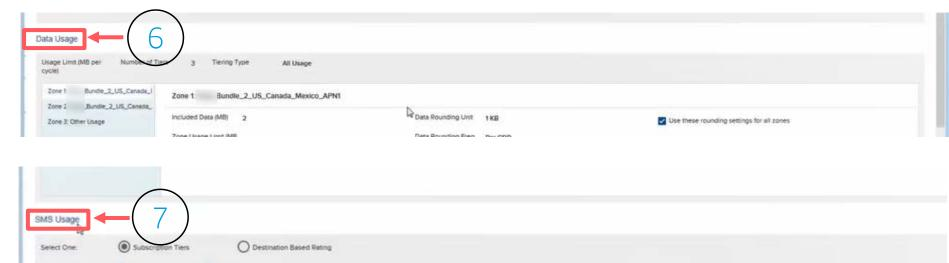


-0- E

Rate Plan Details Window – Usage Types

As you scroll down the Rate Plan Details window, you will see:

- 6. Data Usage
- 7. SMS Usage
- 8. Voice Usage







With each of these different usage types, it is going to give an overview of what the plan includes.

Data Usage

10

In this example, within Zone 1, the home zone:

- 1. 2 MB included usage.
- 2. If there is any kind of rounding done, it is rounded by the KB.
- 3. The screen shows the overage rate associated to the home zone.

🅞 AT&T						AT&T Mobility / EST / M
Rate Plan Details						
Number of Tiers	1				Report Overage as Roaming Zone t. No	
	Tier	Subscriber Threshold	Subscriber Cepacity	Per Subscriber Charge	Zone 1 No Bundle_2_US_Canada_Mexico_APNI Zone 2 No	
	1	0	And Up	0.09	Bundle_2_US_Canada_Mexico_APN2 Zone 3: Other Usage Yes	
Usage Limit (MB per cycle)	Number of Tiers 3	Tiering Type All Usage	2			
Usage Limit (MB per cycle)	12,16, Center 2010 1	Bundle_2_US_Canada_Mexico_APN1	2 La Data Rounding Unit 1KB		Use these rounding settings for all zones.	
Zone 1 Bundle	2.US_Cancel Zyle 1	Bundle_2_US_Canada_Mexico_APN1 Data (MB) 2 ge Limit (MB riber)	Data Rounding Freq Per CDR			
Usage Limit (MB per cycle) Zone 1 Bundle Zone 1 Bundle	2_US_Careda_ Zone 1 s_2_US_Careda_ Included 1 Zone Use	Bundle_2_US_Canada_Mexico_APN1		Deta	Use these rounding settings for all zones Overage (per KB)	
Usage Limit (MB per cycle) Zone 1 Bundle Zone 1 Bundle		Bundle_2_US_Canada_Mexico_APN1	Deta Rounding Preq Per CDR		Oversge	
Usage Limit (MB per cycle) Zone 1 Bundle Zone 1 Bundle		Bundle_2_US_Canada_Mexico_APN1 Data (MB) 2 ge Limit (MB riber) All Usage More Than (KB) 0 100.352	Data Rounding Preq Per CDR All Usage Up To (KB) 100.352 509.952	0.0	Oversge (per KB) 000292969 0000244141	
Usage Limit (MB per cycle) Zone 1 Bundle Zone 1 Bundle	.2.US_Cande_ a_2.US_Canade_ included I Zone Usa per Subsc Ther	Bundle_2_US_Canada_Mexico_APN1 Data (MB) 2 ge Limit (MB riter) All Usage More Than (KB) 0	Deta Rounding Preq Per CDR All Usage Up To (KB) 100.352	0.0	Overage (per KB) 000292969	
Usage Limit (MB per cycle) Zone 1 Bundle Zone 1 Bundle		Bundle_2_US_Canada_Mexico_APN1 Data (MB) 2 ge Limit (MB riber) All Usage More Than (KB) 0 100.352	Data Rounding Preq Per CDR All Usage Up To (KB) 100.352 509.952	0.0	Oversge (per KB) 000292969 0000244141	



You can see there are 3 different zones in the left column.

- 1. Zone 1 Home Zone is highlighted.
- 2. 2 MB included usage is shown on the screen.
- 3. Usage determines tiering.

11

 For example, usage was above 509,000
 KB, so customer fell to 3rd tier rate by KB.

ST&T							ATAT Mobility EST
Rate Plan Details							
Number of Tiers	1 Ther 1	Subscrib Thresho		Subscriber Capacity And Up	Per Subscriber Charge 0.09	Report Overage as Roaming Zone t No Bundle_2_US_Canada_Mexico_APRI Zone 2: No Bundle_2_US_Canada_Mexico_APN2 Zone 3: Other Usage Yes	
Dali Usage Usage Limit (MB per cotil Zone 1 Bundle, Zone 2 Other Usage	2_US_Canada_I Zon 2_US_Canada_ inck Zon	te 1 Bundle_2_US_Canoda uded Data (MB) 2	Mexa APNI	Data Rounding Unit 1 KB Data Rounding Preq Per CDR		Use these rounding settings for all zones	
Usagi Limit (MB per cocio Zone 1 Bundle, J Zone 1 Bundle,	2_US_Canada_J 2_US_Canada_ Zon Zon Th	ne 1. Bundle_2_US_Canoda uded Data (MB) 2 ne Usage Limit (MB Sutscriber) her	APN1 2 All Usage More Than (KB)	Data Rounding Freq Per CDR All Usage Up To (KB) 100.352	0.0	i Overøge (per KB) 1000292969	
Usagi Limit (MB per cocio Zone 1 Bundle, J Zone 1 Bundle,	2_US_Canada_I 2_US_Canada_I Inca Zon per 3 Ti	ne 1. Bundle_2_US_Canoda uded Data (MB) 2 ne Usage Limit (MB Sutscriber) her	APN1	Data Rounding Freq Per CDR All Usage Up To (KB)	0.0	Overage (per KB)	



Zone 2 is APN2.

- This is Retail Usage.
- With Retail Usage, the End Customer is charged – not the Wholesale partner.
 - This is where REV Share comes in.

Rate Plan Details	e							
	e						200	
		Subscriber Threshold		Subscriber Capacity		Per Subscriber Charge	Zone t No Bundle_2_US_Canada_Mexico_APN1 Zone 2. No	
		0		And Up		0.09	Sundle_2_US_Canada_Mexico_APN2 Zone 3: Other Usage Yes	
Zone 2 Bundle, 2, UK, C	Zo	suded Data (MB) o ne Usage Limit (MB r Subscriber)		Data Rounding Unit				
		Der	All Usage ore Than (KB)		All Usage Up To (KB)	Data	Overage (per KB)	
		M M						
		M N	0		100.352		0.00	
		M	and the states		100.352 509.952 And Up		0.00	



Zone 2 is highlighted and selected.

- This screen provides the description - US Canada Mexico, APN2 (Retail).
- Amount of included usage: 0 MB is shown.
- 3. Rounding is done at the KB mark.
- 4. There are tiers, but the rates are 0.

							AT&T Mobility / EST /
ate Plan Details						Zone 1 No	
	Tier		Subscriber Threshold	Subscriber Cepecity	Per Subscriber Charge	Jundle_2_US_Canada_Mexico_APNI	
	1		0	And Up	0.09	Zone 2: No Bundle_2_US_Canada_Mexico_APN2 Zone 3: Other Usage Yes	
Jsage Limit (M8 per	Number of Ti	ers 3 (ierry Type	All Usege				
Usage Limit (M8 per	US_Canada_I	rs 3 Teng Type Zone 2 Bundle_2 U Included Data (MB) Zone Usage Limit (MB per Subscriber)		Dets Rounding Unit 1KB Data Rounding Freq Per CDR	3		
Jsoge Limit (MB per cycle) Zone 1Bundle 2 Zone 2Bundle 2	US_Canada_I	Zone 2 Bundle_2 U Included Data (MB) 0 Zone Usage Limit (MB	2	Data Rounding Freq Per CDR	3	Overage (per KB)	
Zone 2 _Bundle_2	US_Canada_I	Zone 2 Bundle_2 U Included Data (MB) 0 Zone Usage Limit (MB per Subscriber)		Data Rounding Freq Per CDR	3 Dete	Overage (per KB) 0.00	



With Data Usage, there will be a Fall Out Zone – Zone 3 Other Usage. This is a catch all. If there is usage that comes through that is not a part of any of the established zones, then it will be in this Fall Out Zone. This zone is highlighted and selected.

- The screen shows 0 MB included usage.
- 2. Rounding is done at the KB mark.
- 3. The overage rate is provided. Even though there are 3 tiers listed, the rates do not change. If usage occurs in this fall out zone, it will always be the listed rate here, per KB.

14

tate Plan Details							AT&T Mobility EST H
ate Plan Details			2727-2727-11	Access to the second	l konstructuren	Zone t No	
	Tier		Subscriber Threshold	Subscriber Capacity	Per Subscriber Charge	Bundle_2_US_Canade_Mexico_APNI Zone 2. No	
			0	And Up	0.09	Bundle_2_US_Canada_Mexico_APN2	
						Zone 3: Other Usage Yes	
Usage Limit (MB per cycle)	Number of	fiers 3 Tiering Type	a All Usege				
	2,US_Canada_I 2 US Canada	Tiers 3 Tiering Type Zone 3: Other Usage Included Data (MB) 0	(1)	Date Rounding Unit 1 KB	2)		
Zone 1 Bundle_ Zone 2 Bundle	2,US_Canada_I 2 US Canada	Zone 3: Other Usage	(1)	Date Rounding Unit 1 KB Date Rounding Freq Per CDR All Usage Up To (KB)	2	Overage (per KB)	
Zone 1 Bundle_ Zone 2 Bundle	2,US_Canada_I 2 US Canada	Zone 3: Other Usage Included Deta (MB) o Zone Usage Limit (MB) per Subscriber)	All Usage More Then (KB)	Data Rounding Freq Per CDR All Usage Up To (KB) 100.352	0.0	(per KB) 000292969	
Zone 1 Bundle_ Zone 2 Bundle	2,US_Canada_I 2 US Canada	Zone 3: Other Usage Included Data (MB) 0 Zone Usage Limit (MB) per Subscriber)	1 Al User	Data Rounding Freq Per CDR	2	Overage	
Zone 1 Bundle_ Zone 2 Bundle	2,US_Canada_I 2 US Canada	Zone 3: Other Usage Included Data (MB) o Zone Usage Limit (MB per Subscriber)	All Usage More Than (KB)	Data Rounding Freq Per CDR All Usage Up To (KB)	0.0	(per KB)	

This process allows you to validate the details of the data usage on an invoice for a particular rate plan.



Rate Plan Details Window – SMS Usage & Zones

SMS Usage

As shown earlier, there is also a section for SMS usage. Zone 1 is highlighted and selected.

- 1. This section shows a summary of the rate plan, indicating subscription tiers.
- SMS will include Mobile Originating (MO) and Mobile Terminating (MT), but rate separately.
- Included SMS MO, if any, and the overage rate will – be shown.
- 4. Included SMS MT will be shown. This example shows 100, overage rate .0025.

					1 AT&T Mobility EST
ate Plan Details					
	Tier	More Than (KB)	Up To (KB)	(per KB)	
	1	0	100.352	0.0000292969	
	2	100,352	509.952	0.0000292969	
	3	509.952	And Up	0.0000292969	
Pool SMS Usage: MO U		extination Based Rating	1)		
Select One: Pool SMS Usage: WD and MT Resing Zone 1 Sundle_2_US_Cere Zone 2 Bundle_2_US_Cere	Usepe MT Usage h Separately da_J Zone tBundle_2 included SMS MO0	LUS_Canada_Mexico_APN1	2 Included SMS MT 10		
Interest One: Pool SMS Usage: WO and MT Resing Zone 1 Sundle, 2, US, Care Zone 2 Bundle, 2, US, Care	Usope MT Usope h Separately dd_J Zone tBundle_2	2_US_Canada_Mexico_APN1	(msgs)		
Select One: Pool SMS Usage: MO and MT Reting Zone 1 Sundle, 2, US, Care Zone 2 Bundle, 2, US, Care	Usepe MT Usage h Separately da_J Zone tBundle_2 included SMS MO	LUS_Canada_Mexico_APN1		o 4 SMS Overage (per MO mg)	SMS Overage (per MT msg)



Zone 2 in the left column is APN2. This is Retail Usage. Zone 2 is highlighted and selected.

- With Retail Usage, the End Customer is charged

 not the Wholesale partner.
- The screen shows:

- 1. 0 SMS MO included usage.
- 2. 0 SMS MT included usage.
- 3. No rates are charged.

SAT&T					CIS
ate Pian Details					I AT&T Mobility I E
ate Pion Details	Tier	More Than (KB)	Up To (KB)	(per KB)	
	3	0	100.352	0.0000292969	
	2	100.352	509.952	0.0000292969	
	3	509,952	And Up	0.0000292969	
Select One:	scription Tiers Destination Base	ed Rating			
	sege 🛛 MT Usage Separately				
Select One: Select SMS Usage: MO us MO and MT Rating Rate Both 1	sege MT Usage Separately 2011 Zone 2 Bundle_2_US_Canad		Included SMS MT: (msgs)		



SMS Usage will contain a Fall Out Zone - Zone 3 Other Usage. If anything comes in that is not a part of the established zones, that usage is rated accordingly and is at a pay per use level. This zone is highlighted and selected.

• The screen shows:

17

- 1. 0 SMS MO included usage.
- 2. 0 SMS MT included usage.
- 3. In this example, the overage rate is .0025 for both MO and MT.

AT&T					AT&T Mobility EST
e Plan Details					
	Tier	More Than (KB)	Up To (KB)	(per KB)	
	1	0	100.352	0.0000292969	
	2	100.352	509.952	0.0000292969	
	.3	509,952	And Up	0.0000292969	
elect One:		tion Based Rating			
elect Orne: () Subscrip col SMS Usage: Z MO Usag	e 🛛 MT Usege	tion Based Rating			
ool SMS Usage: MO Usag O and MT Rating Rate Both Ser Zone t Jundle_2_US_Canada_J	e MT Usage parately Zone 3. Other Usage	tion Based Rating			
elect One. Subscrip sol SMS Usage I MO Usag D and MT Rating Rate Both Se	e MT Usage parately Zone 3. Other Usage	tion Based Rating	Included SMS MT: ((msgs)	2	
tiect One:	e MT Usage paratety Zone 3: Other Usage Included SMS MO 0	tion Based Rating		2 SMS Overage (per MO mag)	SMS Overage (per NT msg)

This process allows you to validate the details of the SMS usage on an invoice for a particular rate plan.



Rate Plan Details Window – Voice Usage

Voice Usage

18

The last section is Voice Usage.

- This particular rate plan did not have voice.
- If you had a customer that did have voice usage, you would go through the same process as outlined in Data and SMS Usage above to establish what was included, what the rates are, and review the invoice accordingly.

ST&T					ATAT Mobility EST He
Rate Plan Details					
Pool SMS Usage: MO Usag MO and MT Rating Rate Both Sep	and the second				
Zone 1 Bundle_2_US_Cenade_J Zone 2 Bundle_2_US_Canada,	Zone 3. Other Usage				
Zone 3. Other Usage	included SMS MO 0 (msgs)		Included SMS-MT ((migs)		
	Tier	Subscribers More Than	Subscribers Up To	SMS Overage (per MO msg)	SMS Overage (per MT msg)
	1	0	And Up	0.0025	0.0025
Voice Usage					
	tify, uncheck default in Voice rate plan information)				

This process allows you to validate the details of the Voice usage on an invoice for a particular rate plan.



